



Experiences with implementation of FEI in Hungary - Combined Microcredit

Dr Györgyi NYIKOS PhD



European Investment Bank The EU bank

European Commission

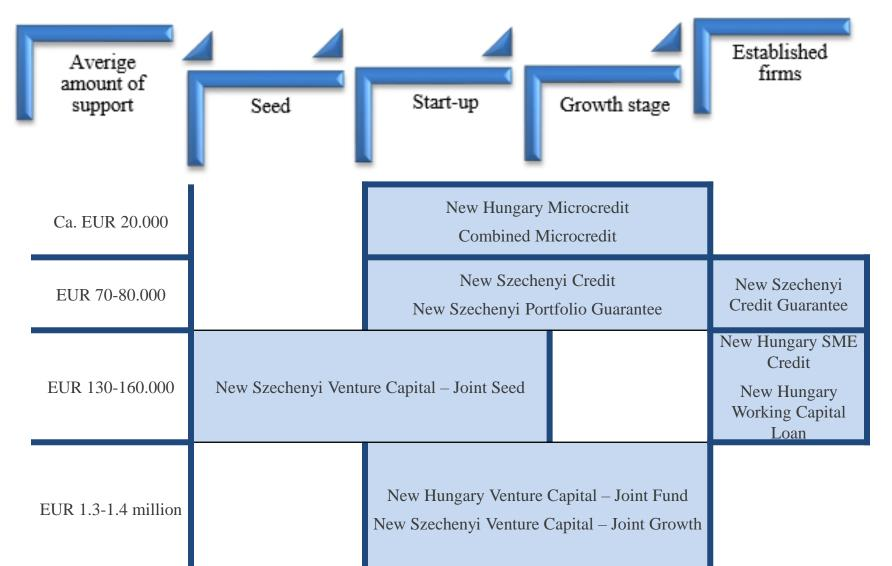


Fls in the OPs in Hungary (2007-2013)



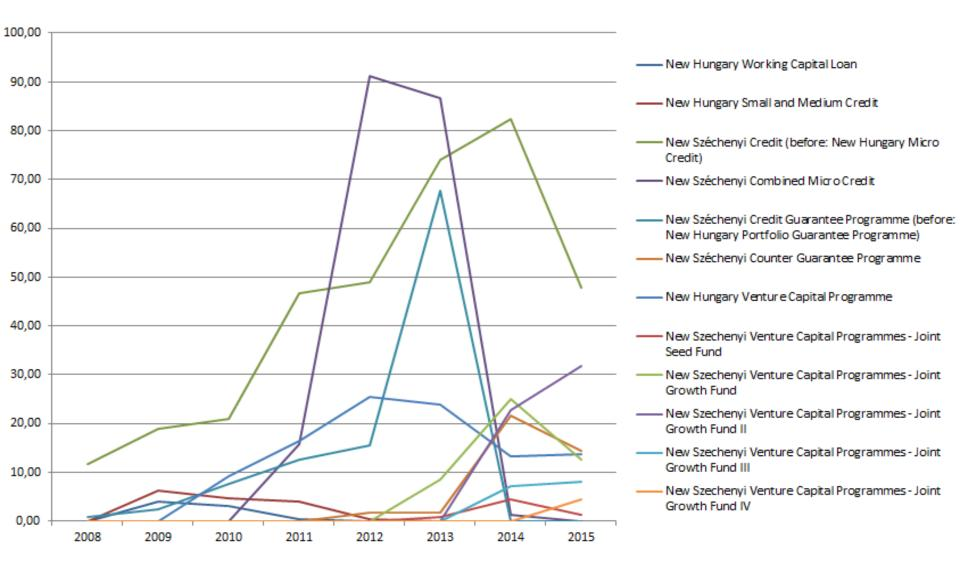
Ops	Budget of OP (without TA)	FI forms in the OP	FI budget in the OP	FI in % of the OP
Economic Development Operational Programme 2007-	EUR 3,257 million	Credit, Guarantee, VC	EUR 727 million (the total FI priority	22%
2013 (EDOP) which covers the	minon		axis)	
convergence regions (6 regions out of 7)				
Central Hungary Operational	EUR 1,663	Credit,	ca EUR 117 million	7%
Programme 2007-2013 (CHOP)	million	Guarantee, VC	(FIs cover part of the 1 st	
for the Regional Employment			priority)	
and Competitiveness objective				
6 Regional Development	EUR 4,881	VC	EUR 7 million	0,8%
Operational Programmes	million	n /OP (in Strengthening		
(RDOP) for the Convergence		the region's SME		
regions			sector priorities)	
European		#ficompass		estment nk The EU back

Different FIs in the business development cycle



OP	Fls	Short description	Launching the program
EDOP, CHOP	"New Széchenyi" Combined Micro Credit and Grant	For micro enterprises, for 120 months Min HUF 1 million, max HUF 20 million (ca min EUR 3,500, max EUR 70,000) 10% own resources, 45% micro credit, 45% grant	2011
EDOP, CHOP	"New Széchenyi" Credit (previously Micro Credit)	For micro and small enterprises, for 36/120 month (depending on the type of the credit, e.g. investment or asset) Max. HUF 50 million (ca max EUR 175,000)	2007
EDOP, CHOP	"New Hungary" Small and Medium Credit	For small and medium sized enterprises, for 10 years Min HUF 10 million, max HUF 100 million (ca min EUR 35,000, max EUR 350,000)	2008 (closed in 2012)
EDOP, CHOP	"New Hungary" Working Capital Loan	For small and medium sized enterprises, for 1-2 years Min HUF 1 million, max HUF 200 million (ca min EUR 3,500, max EUR 700,000)	2008 (closed in 2010)
EDOP, CHOP	Portfolio guarantee	Up to 80%	2007
EDOP, CHOP	Venture capital	Trough venture capital fund management firms, tasked with raising a fixed proportion of additional private funding to the resources committed by Venture Finance Hungary Plc. The abovementioned partners were selected by open tender in the second half of 2009.	2009
7 RDOPs	Equity fund	Venture capital in the regions.	2010

Absorption process of the different Hungarian FIs





Combined microcredit - project structure/financing







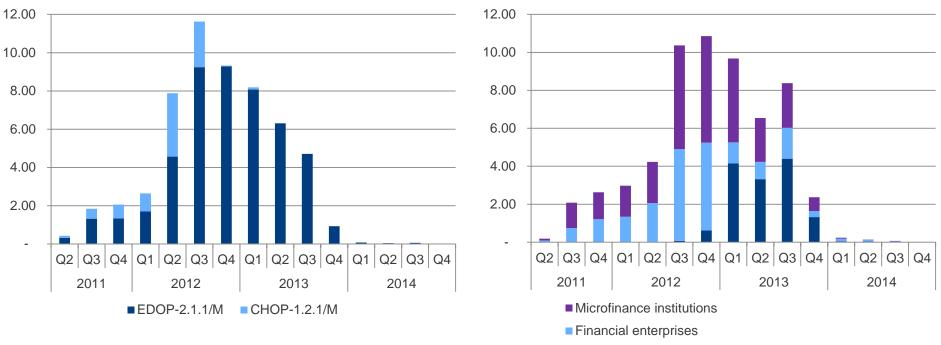


Combined microcredit grants and loans



Grants

Refinanced sources



Saving co-operatives / Co-operative saving org.

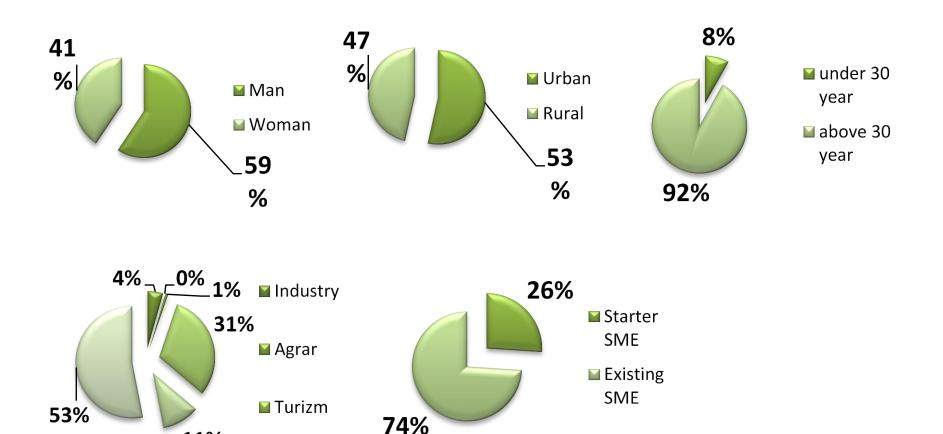


Commission



Breakdown of the combined microcredit beneficiaries





European

11%

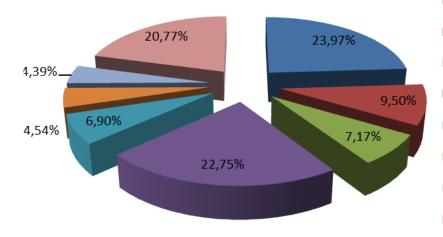
Commission

200 million EUR - 9347 projects

Percentage of sectors in the whole portfolio (loan and guarantee) Commerce, repair service Real estate 15,97% 23,57% 6,04% Manufacturing Professional, scientific an 6,69% technical activities 15,28% Construction industry 8,22% Accommodation and cate 10,51% 13,72% Administration and support activities Other

	Contracted sources	Proportion
es	44,81	23,57%
	29,04	15,28%
	26,08	13,72%
nd	19,98	10,51%
	15,63	8,22%
ering	12,71	6,69%
ort	11,49	6,04%
	30,35	15,97%

Percentage of sectors in combined microcredit programme



	Contracted sources	Proportion
Commerce, repair services	12,45	23,97%
Real estate	4,94	9,50%
Manufacturing	3,73	7,17%
Professional, scientific and technical activities	11,82	22,75%
Construction industry	3,58	6,90%
Accommodation and catering	2,36	4,54%
Administration and support activities	2,28	4,39%
Other	10,79	20,77%

Is the combination of FEI (loans, guarantees) and grants irregular or not?



Irregular, if the same eligible expenditure item received an investment from a financial engineering instrument and a grant and at least one of the following applies:

- 1. the grant and the investment do not form part of two separate operations with separate eligible expenditure,
- 2. the two forms of support were used to pre-finance or reimburse one another;
- 3. the combination of the two forms of support resulted in an overfinancing of the expenditure item;
- 4. there are no separate accounts and records for each stream of financing for each operation;
- 5. maximum aid intensity allowed by State aid rules was not respected;
- 6. there is a double financing of the same eligible expenditure.



ommission

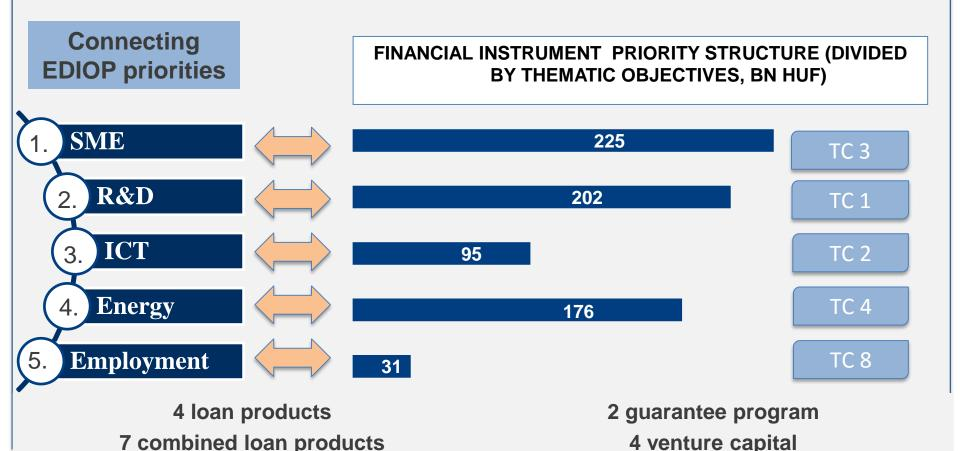


2014-2020

The following Hungarian OPs are planning to use Fls:

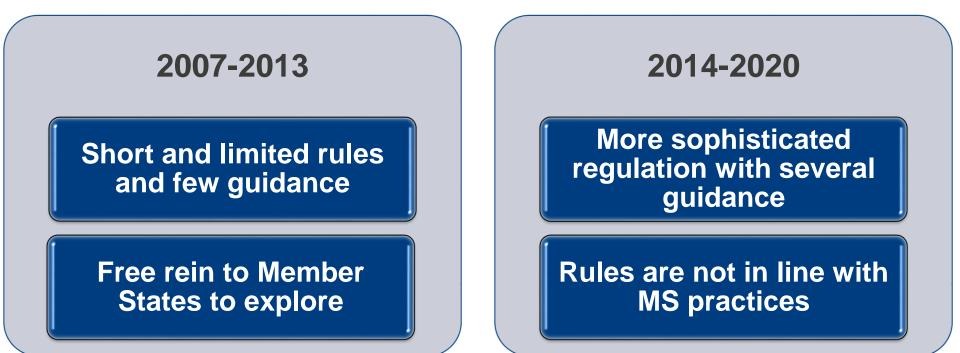
OP	million EUR
EDIOP total	7684,2
FI sources	2235,2

Economic Development and Innovation OP	ERDF
Competitive Central Hungary OP	ERDF
Human Development OP	ERDF/ESF
Integrated Transport OP	ERDF/CF
Rural Development OP	EAFRD



Conclusions

- Wider possibilities of financial instruments
- Positive experiences of the combined products
- According to regulation combination with grant is possible, BUT restrictive COM interpretation







"Don't bother me with new ideas, I've got a battle to fight!"



European Investment Bank The Eil bank

European Commission

