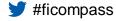




EPC market in the EU

Robert Pernetta, Financial Instruments Advisor, European Investment Bank

Laurent Bender, Financial Instruments Advisor, European Investment Bank



EPC market



- ➤ Total ESCO market in the EU is estimated EUR 2.4 billion no numbers on EPC market only are available
- ➤In majority of countries there has been a steady growth over the last years
- ➤ Significant differences between countries regarding development, sectors and type of contracts
- Compared to the US the potential for EPC in Europe has not been used, especially in the public sector

Source: 2017 JRC report "Energy Service Companies in the EU" http://publications.jrc.ec.europa.eu/repository/bitstream/JRC106624/kjna28716enn.pdf

JRC report contains detailed information by country







EPC projects



- Project size*
- ►67% smaller than EUR 1m,
- ≥29% between EUR 1m and 5m
- >4% above EUR 5m

- Contract length*
- ≥20% shorter than 5 years
- >55% between 5 to 10 years,
- ≥20% between 11 and 15 years
- >4% longer than 15 years



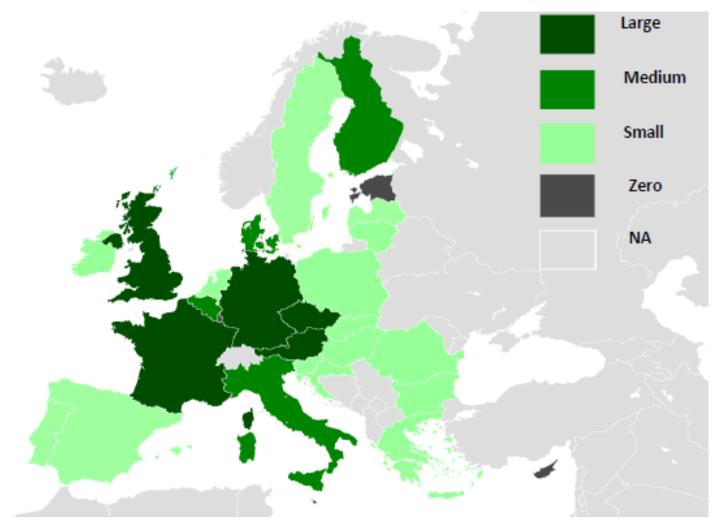




^{*}From QualitEE report 2018

Relative size of EPC market in the EU









Main market drivers



- ➤ Key driver for EPC is energy savings guarantee
- ➤ Limited budgets in public sector
- ➤ Pressure to reduce the costs
- > Expectation of increasing energy prices
- ➤ Government support to EPC







Government support is key driver





Strongest growing markets in 2017/2018 are:

➤ Slovenia

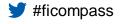
- > ESIF funds are made available for EPC clients
- Public clients are supported by a dedicated EPC unit in project preparation and procurement

≻Italy

- ➤ White certificates (tradable energy efficiency credits)
- > Tax reduction for EE measures in the residential sector
- > Conto Termico government grant for thermal energy efficiency measures

➤ Netherlands

➤ Government agency offers guidelines, model contract and information on financing to ESCOs and clients



Market barriers



- Lack of information and awareness
- Lack of trust in and track record
- Project development capacity of project promoters
- ➤ Complexity of procurement process
- ➤ Statistical and accounting treatment of EPC
- >Access to finance for EPC providers
- ➤ Competition with investment grants (especially ESIF)
- ➤ Low energy prices







Market actors



>EPC providers

➤ Equipment producers, utilities, facility managers, engineering companies – usually large and medium companies

> Facilitators

advisory companies working on behalf of the client to procure and/or implement an energy service project, may also verify energy savings results during the duration of the contract.

- ➤ Public bodies, such as energy agencies
- ➤ Private consultancy companies







EPC clients



Figure 15 Which sectors do your EPC clients generally come from? (Percentage share of responses by <u>providers and facilitators</u> Sept 2017)

